

# M600

## Casement | Project-Out | Fixed







Rating
Casement: AW70
Project-Out: AW70
Fixed: AW40/AW80



| Design Pressure Casement: Up to 70 Project-Out: Up to 70 Fixed: Up to 80   | U-Value* Casement: .3244 Project-Out: .3243 Fixed: .1832                             |
|--|--|
| Air Infiltration  Casement: <.10  Project-Out: <.10  Fixed: <.10           | SHGC* Casement: .1145 Project-Out: .1144 Fixed: .1355                                |
| Water Resistance Casement: Up to 15 Project-Out: Up to 15 Fixed: Up to 12  | * CR* Casement: 42 - 48 Project-Out: 41 - 49 Fixed: 45 - 60                          |
| OITC×  )))) Casement: 23 - 31  Project-Out: Contact Quaker  Fixed: 26 - 29 | STC <sup>X</sup> )))) Casement: 39 - 43  Project-Out: Contact Quaker  Fixed: 32 - 35 |

\*-Ranges based on multiple Low-E/Argon I.G. combinations

<sup>X</sup>-Ranges based on multiple I.G. combinations

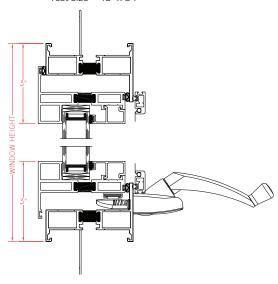
### **FEATURES:**

- ► Architectural grade aluminum frame
- ► Thermally-enhanced design with pour-anddebridge technology
- ▶ 3" narrow sitelines
- ► With or without Integral Nailing Fin
- ▶ 1" insulating glass
- ► Casement and Project-Out operating models
- ► Roto or Cam-handle hardware
- ► Standard High-Performance 2604 Powder Paint Finish (an FGIA Specification)
- Optional upgrade to 2605 Powder Paint Finish (an FGIA Specification)
- ► 30+ "Quick-Pick" colors, with unlimited custom colors available.
- Impact rated versions (M700 Series)



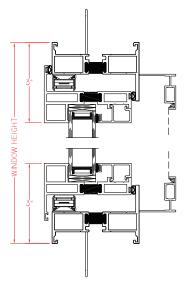
#### Casement Roto (AW70)

Test size = 48" x 84"



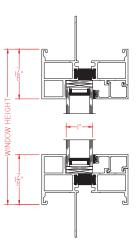
#### Casement Cam Handle (AW70)

Test size = 36" x 96"



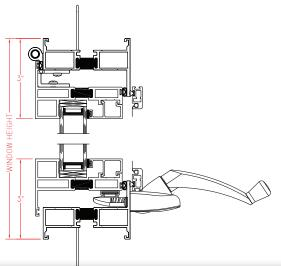
Fixed (AW40 to AW80)

Test size = 60" x 60"



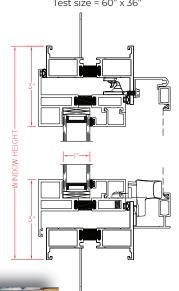
#### Project-Out Roto (AW70)

Test size = 60" x 36"



#### Project-Out Cam Handle (AW70)

Test size = 60" x 36"



All drawings shown with nailing fin. All ratings listed are NAFS certified.



QuakerCommercialWindows.com 1-800-347-0438 Commercial@quakerwindows.com

